



The United Arab Emirates is an important economic partner of the Philippines

Overseas Filipino (OF) Workers



US\$ 1.35 billion
2022 OF Cash Remittances

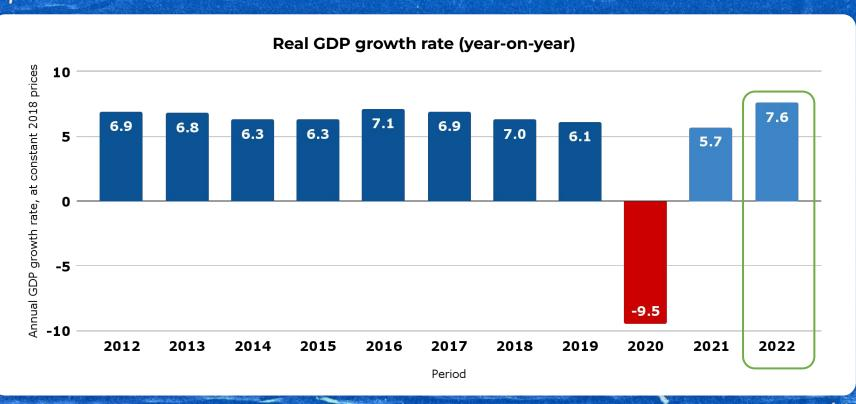
Some 700k Filipinos live in the UAE—
the second-largest employer of Philippine
expats, working in sectors such as
healthcare, hospitality, and construction

Trade and Investment



In 2022, UAE ranked as the Philippines' 17th major trading partner, 21st export market, and 16th import supplier

The Philippines registered its highest full-year GDP growth in 46 years











2023 Real GDP growth rate (in percent)

First quarter 6.4

Second quarter 4.3

First half 5.3

Development Budget Coordination Committee Growth Assumptions

(in percent) As of June 9, 2023

2023 6.0 - 7.0

2024-2028 6.5 - 8.0

Q1, Q2, and S1 2023 GDP growth of ASEAN-6 countries

Countries	Q1 2023 growth (in %)	Q2 2023 growth (in %)	S1 2023 growth (in %)
Singapore	0.4	0.5	0.45
Thailand	2.6	1.8	2.20
Vietnam	3.3	4.1	3.70
Malaysia	5.6	2.9	4.25
Indonesia	5.0	5.2	5.10
Philippines	6.4	4.3	5.35

PHILIPPINE ECONOMIC OUTLOOK

(in percent)

Particulars		2023		2024	
		Previous	Latest	Previous	Latest
NATION PROPERTY OF THE PROPERT	International Monetary Fund	6.0 ^{a/}	6.2 ^{b/}	5.8 ^{a/}	5.5 ^{b/}
ADB	Asian Development Bank	6.0 ^{a/}	6.0 ^{b/}	6.2 ^{a/}	6.2 ^{b/}
AMRO	ASEAN+3 Macroeconomic Research Office	6.2 ^{a/}	6.2 ^{b/}	6.5 ^{a/}	6.5 ^{b/}
THE WORLD BANK	World Bank	5.6 ^{a/}	6.0 ^{c/}	5.9 ^{d/}	5.9 ^{c/}

Sources: IMF World Economic Outlook (WEO) Update April 2023; IMF WEO Update July 2023; Asian Development Outlook (ADO) April 2022; ADO July 2023; AMRO ASEAN+3 Regional Economic Outlook (REO) April 2023; AMRO SEAN+3 REO July 2023; World Bank Global Economic Prospects (GEP) January 2023; World Bank East Asia and Pacific (EAP) Economic Update April 2023; World Bank Philippines Economic Update June 2023; World Bank Global Economic Prospects June 2023 Notes: a/ as of April 2023; b/ as of July 2023; c/ as of June 2023; d/as of January 2023 Revised forecasts are in bold text.

PH MAINTAINS INVESTOR-GRADE CREDIT RATINGS

FitchRatings

Fitch Ratings

Affirmation of BBB rating, Revised Outlook from Negative to Stable (May 2023)



Japan Credit Rating Agency

Affirmation of A- rating, Stable Outlook (March 2023)



S&P Global Ratings

Affirmation of BBB+, Stable Outlook (November 2022)

Moody's

Moody's

Affirmation of Baa2 rating, Stable Outlook (September 2022)



R&I

Affirmation
of BBB+ rating,
Revised
Outlook from
Stable to
Positive
(August 2023)



JOBS MARKET IS BRIGHT

July 2023 Employment Situation (year-on-year)

4.8%
Unemployment rate

4 60.1%

Labor force participation rate



BUSINESS ENVIRONMENT OPEN TO FOREIGN PLAYERS





Amendments to the Public Service Act

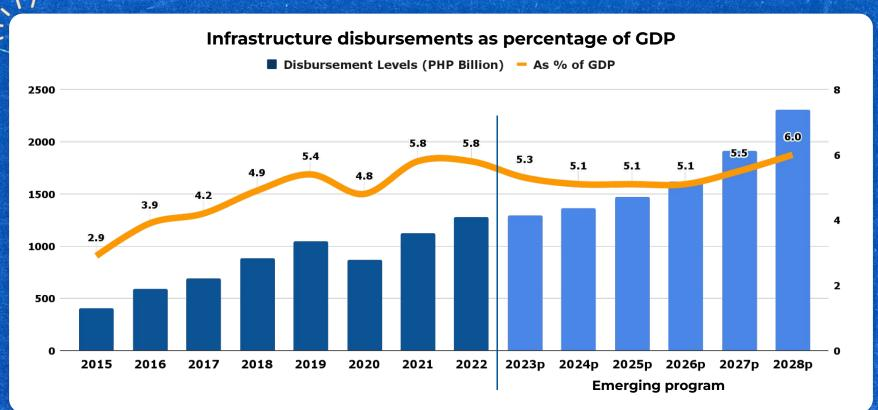
Amendments to the Retail Trade Liberalization Act







Adequate public investment in infrastructure is required to boost productivity and growth



197 Infrastructure Flagship Projects worth approximately USD 155 billion







We are building a fertile business and investment ecosystem for public-private partnerships

Revised IRR of Build-Operate-Transfer Law



Revised ICC Guidelines

Public-Private Partnership Act Revised NEDA Joint Venture Guidelines

Of the 197 Infrastructure Projects, 39 will be undertaken through Public-Private Partnerships

PHYSICAL CONNECTIVITY








HEALTH





WATER RESOURCES



APPROVED PPP PROJECTS









CREATE reformed the corporate tax structure and fiscal incentives system to support strategically important industries and projects

Provides hefty corporate income tax rate cuts



Provides 10-ppt cut in the corporate income tax rate of domestic MSMEs (from 30 percent to 20 percent), and 5-ppt reduction (from 30 percent to 25 percent) for other corporations

Provides more flexibility in the grant of fiscal and non-fiscal incentives



Provides an enhanced incentives package that is performance-based, time-bound, targeted, and transparent

Incentivizes innovation, R&D, and advanced tech



Identifies priority industries, projects, and activities that can be granted fiscal incentives through the Strategic Investment Priority Plan

Strategic Investment Priority Plan List of Priority Activities

TIER 1



COVID-19 QUALIFIED ACTIVITIES



AGRICULTURE, FISHERY, FORESTRY



HEALTHCARE



INNOVATION DRIVERS



INCLUSIVE BUSINESS (IB)
MODELS



ENVIRONMENT



ENERGY



SPECIAL LAWS

TIER 2



GREEN ECOSYSTEMS



HEALTH-RELATED ACTIVITIES



DEFENSE-RELATED ACTIVITIES



INDUSTRIAL VALUE-CHAIN GAPS



FOOD SECURITY-RELATED ACTIVITIES

TIER 3



RAD ACTIVITIES
ADOPTING ADVANCED
DIGITAL PRODUCTION
TECHNOLOGIES OF THE
FOURTH INDUSTRIAL
REVOLUTION



HIGHLY TECHNICAL
MANUFACTURING AND
PRODUCTION OF
INNOVATIVE PRODUCTS
AND SERVICES



ESTABLISHMENT OF INNOVATION SUPPORT FACILITIES



GREEN LANES FOR STRATEGIC INVESTMENTS

Mandates concerned agencies to establish a "green lane" to expedite and streamline the process and requirements for issuing permits and licenses, including resolving issues concerning strategic investments, clearing the pathway to make the Philippines competitive with other Southeast Asian nations in attracting foreign direct investments







The Maharlika Investment Fund will support the administration's 8-point socioeconomic agenda and Philippine Development Plan 2023-2028

Attract direct equity investments from local and global funds



Accelerate the implementation of 197 infrastructure flagship projects

Co-financing and knowledge sharing with other sovereign wealth funds

Invest in emerging megatrends (digitalization, ESG, and healthcare)

The Philippines presents a wellspring of investment opportunities for the Middle East business community



